

EFFECT OF STRATEGIC MANAGEMENT PRACTICES ON ORGANIZATIONAL GROWTH: A CASE OF DIAMOND TRUST BANK

Vol. 6, Iss. 2, pp 2100 - 2117, May 27, 2019. www.strategicjournals.com, @Strategic Journals

EFFECT OF STRATEGIC MANAGEMENT PRACTICES ON ORGANIZATIONAL GROWTH: A CASE OF DIAMOND TRUST BANK

Karani, R. O.,1* & Gitau, R.2

^{1*} Msc. (Strategic Management)Candidate, Jomo Kenyatta University of Agriculture & Technology [JKUAT], Kenya ²Ph.D, Lecturer, Jomo Kenyatta University of Agriculture & Technology [JKUAT], Kenya

Accepted: May 27, 2019

ABSTRACT

This research study focused on investigating the effect of strategic management practices on organizational growth. The study aimed at establishing how effect of strategic partnerships, effect of service innovation and agency banking, result of technology and outcome of customer experience Management strategies on the organizational growth of DTB. To achieve this, the researcher reviewed both theoretical and empirical literature and proposed the research methodology that addressed the gaps identified in literature as well as answer the stipulated research questions. This research study adopted a descriptive research design approach. The study preferred this method because it allowed an in-depth study of the subject. To gather data, structured questionnaire was used to collect data from 50 senior managers. Once collected, data was analyzed using descriptive and inferential statistics. Quantitative data was analyzed using multiple regression analysis. The qualitative data generated was analyzed by use of Statistical Package of Social Sciences (SPSS) version 20. The response rate of the study was 96%. The findings of the study indicated that technology adoption, strategic partnerships, customer experience management and agency banking have a positive relationship with organizational growth. Finally, the study recommended that banks should embrace strategic management practices so as to improve organizational growth and further researches should to be carried out in other institutions to find out if the same results can be obtained.

Key Words: Technology Adoption, Strategic Partnerships, Customer Experience Management, Agency Banking, Organizational Growth

CITATION: Karani, R. O., & Gitau, R. (2019). Effect of strategic management practices on organizational growth: A case of Ddiamond Trust Bank. *The Strategic Journal of Business & Change Management*, 6 (2), 2100 – 2117.

INTRODUCTION

Various definitions of strategy exist, and numerous schools of thought have their own ideas of what strategy is, however all agree that every organization must have a visionary long-term objective, break down the long-term objective to actionable goals and tasks, allocate resources towards implementation and monitoring of those tasks then the entity can be said to have a strategy. Formulation, implementation, evaluation of goals and objectives are key parts in strategic management.

This process is undertaken by the top leadership team on behalf of the shareholders, board of directors and employees after completion of an internal and external analysis of strengths, weaknesses, opportunities and threats. Strategies are key to companies since they lead the top management towards setting direction, focusing effort, defining and or clarifying the organizational goals, and providing steadiness in response to the organizational setting. Strategic planning can help leaders and managers of public organizations to think, learn and act strategically, (Bryson, 2004).

Strategy is the bridge connecting organizations and external the external environment. Strategy is reflected in the model of tactics and approaches organized by management to generate the key performance indicator. Organizational formulation of strategy as derived from the vision and mission of a company is a representation of an agreement from top leadership. It's a commitment towards employing a coordinated set of defined actions that will increase market share, return on investment, guarantee customer satisfaction and stay on top of the competitive pack more so in the financial market.

Diamond Trust Bank (DTB) a listed bank in Nairobi Stocks Exchange is a leading tier one bank with branches on various countries within eastern Africa. The bank is associated and linked together with Aga Khan Development Network (AKDN) and from its

inception; DTB has been doing the activities in East Africa for seven decades.

As of December 2013, the group is ranked the eighth largest commercial bank, by assets, out of 43 licensed banks in Kenya. For a long time DTB operated as a small-scale community-based institution working mainly with members of the Ismailia community and in 1965 the entity was split up to cover operations in Kenya, Uganda and Tanzania operating under the DJIT group head. This saw a transformation in the financial institution from a local Ismailia entity to a financial institution focusing on hire purchase to other members of the public.

Fast forward to 1983 a change of name from DJIT to Diamond trust Kenya (DTK) was floated for the Kenyan entity and various offers were received from key investors and shareholders among them the international finance cooperation. And the Agakhan group. Further down the line in 1997, DTK was issue with an operator's license for a commercial bank and changed its name to Diamond trust Bank (DTB) offering a full range of service towards targeting small and middle level organizations. Diamond Trust Bank (DTB) is a financial services provider which offers financial solutions such as cash deposits, withdrawals, custody services, loans among others.

Statement of the Problem

Strategic management practices crucial in turning the cogs that lead to organizational growth. Every day, organizations face stiff competition forcing some to close shop because of inability to stay open. The strategic management process guarantees leadership towards well thought out decision due group interactions. In these group interactions various top leaders challenge each other with data, assumptions and market intelligence to formulate the best cause of action.

Involvement and cascading of strategies to the whole organization up-to and including the shop floor, not only gains buy in but also ownership from all the

various employees and even the external stakeholders in the industry. Goals are aligned, activities are geared towards the same direction amongst all the individuals in various departments due clarity of the role played by each team member. Finally, the whole organization embraces the change. Diamond Trust Bank (DTB) is a leading regional bank, listed on the Nairobi Securities Exchange (NSE) which has over seventy years of experience in operations within Eastern Africa.

DTB won a whooping ten awards at the 2016 Think Business Banking Awards, which included among others Best company in Leadership Engagement. The Bank's heritage and values are articulated in its brand promise, Achieve More, and brought to life through an engaged diverse workforce In just few years DTB has expanded its reach and not only is if located in various countries within Eastern Africa, it has 130 branches and numerous other agency options in its network.

It has grown from a tier three bank that used to focus on one community to a now tire one bank that focuses on small and medium enterprises in a country that has over 43 banks as at 2018. Achieving this growth in the turbulent environment can be attributed to many factors which are strategic in nature. It is important to identify and evaluate the particular strategic management practices DTB adopted which turned the once loss making entity into profitability.

Since most studies done in relation to DTB focused on the effect of the volatile regulated banking industry environment in which DTB operates and what it has done to deal with those challenges: Boro (2013) Extent to which competitive intelligence practices influence achievement of competitive advantage in DTB, Kanethe Eric (2009) Relationship between operational efficiency and growth of commercial banks in Kenya. None has focused on the specific strategic management practices and its effects on organizational growth. It is against this back drop that this study aimed at assessing the effect of these

strategies' management practices on the growth of Diamond Trust Bank and add to the body of knowledge.

Objectives of the Study

The general objective of the study was to determine the effect of strategic management practices on the organizational growth of Diamond Trust Bank. The specific objectives were:-

- To determine the effect of technology adoption on the organizational growth of Diamond Trust Bank.
- To establish the effect of strategic partnerships on growth of Diamond Trust Bank.
- To investigate the effect customer experience management on the organizational growth of Diamond Trust Bank.
- To examine the effect of agency banking on the organizational growth of Diamond Trust Bank.

LITERATURE REVIEW

Theoretical Review

Resource Based Theory

The basis of this theory is reliant on the key idea that timely efficient and effective application of the key useful resources a company can gather assist the entity in determining its competitive advantage (Anne Marie Dixon, 2011). The basis of the theory oscillates around a need of harmonization and balance between the external market and the core internal capabilities of an organization. The theory presents a view seen as classical explaining achievement and sustainability of competitive advantage over time. (Barney, 1991).

This Resource based theory views a company as a congregation of assets or skills. In today's modern world most of the assets and skills are soft or intangible. For a company to be truly successful, she will have to leverage on distinctive capabilities, skills and assets. Businesses with unique capabilities have traits which others cannot replicate, even after

they realize the benefit they offer to the firm which originally possesses them (John Kay, 2007)

Dynamic Capabilities Theory

Dynamic capabilities theory ascertains that a capability or a skill is a sum of learned processes and activities, knowhow enabling an organization to produce an outcome. In his study (David Teece, 2013) sites that ordinary capabilities are similarly to industry practices that spread across the companies in a certain industry. Dynamic capabilities (DC), unlike ordinary capabilities, are distinctive, that is, unique to each company and rooted in the company's history. They are captured not just in routines, but in business models that go back decades and that are difficult to imitate (Lynda Gratton, 2013).

Institutional Theory

Institutional theory is a widely used theory in strategic management studies. Kraft's private policy summarizes the theory as a policy-making that emphasizes the Customer Experience Management aspect of organizational structures (Zheng, 2007). It considers processes by which structures, including

schemes and rules become established by authoritative figures as guidelines for social behavior. Wood (2012) portends that it explains how the elements are created, diffused, adopted, and adapted over space and time; and how they fall into decline and disuse. Institutions are transmitted by various types of carriers, including symbolic systems, relational systems, routines, and artifacts. Institutions and customers operate at different levels of jurisdiction, from the world system to localized interpersonal relationships.

The Theory of Accountability

Ruggeri and Rios (2014) sought to define the said theory as a perception of justification by one party to another in relation to their behavior. This leads to a feeling of accountability as to the process by which conclusions are arrived at. This sought-after justification of accountability in relation to decision making increases the outcome that one will be logical and systematic about their behaviors. This theory was originally developed by Tetlock (2010) and has been effectively applied in organizational research.

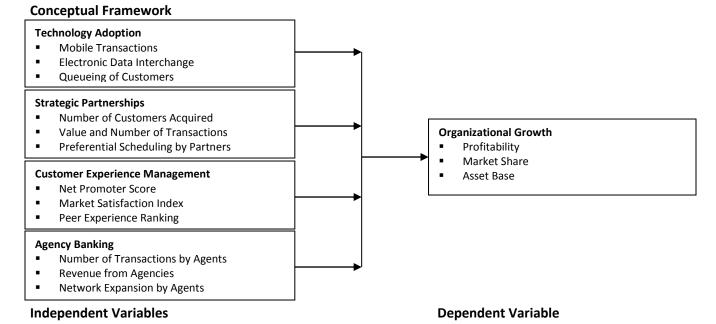


Figure 1: Conceptual Framework

Source: Author (2019)

Empirical Review

Technology Adoption

In today's world data is king and for data to easily be acquired, processed analyzed and presented for decision making, companies will rely on information technology. Over the years the banking sector has also not been left behind, investing in (Information, communication and technology) ICT research and development, banks have applied the technological solution the raise efficiencies, reduce waste and save on time and effort resulting in better customer experiment and lower cost of doing business.

Moreover, in adopting the changes in presented by ICT to better Customer Experience Management, the competitive bar has been moving up and up, year on year. New services that used to be offered by Mobile Network Operators such as mobile money have become the norm of the day and any banking institution without mobile money , mobile applications , internet banking shall be left behind and shall affect employee productivity.

Strategic Partnerships

Strategic alliances in the financial sector are based on cooperation in a variety of activities, ranging from supply and marketing to knowledge sharing and branding. For their members, they are a source of sustainable competitive advantage. Ever since the 1990s, a growing number of firms from the financial sector have attempted to improve their performance through participation in strategic alliances.

It's very essential for organizations to enter into a Strategic partnership with clear and precise plans highlighting the objectives, goals, roles and responsibilities of each party that will lead to a mutual benefit. Buckley and Casson (1988), posit that strategic alliances enable company to company learning with the preferred partnerships creating a better working relationship and synergy leveraging on risk reduction, economies of scale and scope,

production and rationalization, convergence of technologies and better local acceptance.

Customer Experience Management

Experts in the financial sector have a difference of opinion when compared to Customer Experience Management experts in relation to what is effective and efficient Customer Experience Management in the banking industry. Needless to say, they are in agreement that despite their differences, Customer Experience Management in this day and age cannot be ignored. Issues on impact of improved Customer Experience Management towards banking profitability have been discussed for ages in banks. Various elements of what good Customer Experience Management is revolves around perception of the brand, location of the banking hall, perception of the target market, tact, communication, guidance, banking hours, banking channels, emotional connection and a feedback loop to the complaints raised by customers are just but to name a few. The by Customer role played Experience Management in the Kenyan banking fraternity is necessary for business continuity, expansion and delivery of bottom line results. All successful business has stated the ability to differentiate by Customer Experience Management has given them an upper edge in their various industries putting them higher when compared with competition.

Agency Banking

World-over banks are identifying new ways of making more profits by tapping to the unbanked and underbanked clientele. Aside from the traditional brick and mortar halls, banking services are now available through retail outlets, postal offices, petrol station, supermarkets, pharmacies, among many other small enterprises. For the unbanked and underbanked, branchless banking through retail agents provides a means that is more convenient that going into a banking hall (Lyman, Ivatury & Staschen, 2006).

To enhance financial inclusion (market access), Banking Act of Kenya was amended in 2010 to pave way for agency banking. This has been aimed at leading to increased profitability of banks. Increased number of transactions facilitated by bank agents largely attribute to increases in transactions relating to payment of bills, mini statement requests, cash withdrawals and cash deposits which in turn improves profitability of commercial banks (CBK, 2014)

METHODOLOGY

The research was conducted using a descriptive research method. Kothari (2014) explains that descriptive design is used when collecting information about people's attitude, opinion and habit. The target population is the total number of subjects targeted by the study (Kasomo, 2011). The target population consisted of senior managers across various departments that formulate the leadership team, the total population is 100 senior managers and the target was 50% of the senior managers, the sample size was 50 managers. The study used primary data that was collected through a semi-structured questionnaire to collect information for quantitative and qualitative analysis. Data was collected mainly through questionnaires. collected data was analyzed quantitatively and qualitatively. In analyzing the qualitative data, the study used descriptive statistics using Statistical Package for Social Sciences V. 20. The research used a multiple regression model.

Y= β_0 + $\beta_1 X_1$ + $\beta_2 X_2$ + $\beta_3 X_3$ + $\beta_4 X_4$ + ϵ Where:

Y = Organizational Growth

BO = Constant

 β 1, β 2, β 3, β 4 = Beta Coefficients

X1 = Technology Adoption

X2 = Strategic Partnerships

X3 = Customer Experience Management

X4 = Agency Banking

E = Error Term

FINDINGS

Descriptive Statistics

The study set out to establish the effect of strategic management practices on organizational growth: A case of diamond trust bank. To this end, four variables were conceptualized as components of strategic management practices. These include; technology adoption, strategic partnerships, Customer Experience Management, agency banking.

Technology Adoption

The first objective of the study was to assess the effect of technology adoption on organizational growth. The respondents were asked to indicate to what extent technology adoption affected organizational growth. Results indicated that majority of the respondents 53% said it was very effective, 31% said that it was effective, 9% said it was somehow effective, while 7% said it was ineffective.

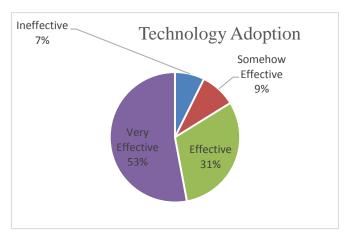


Figure 2: Technology Adoption

The respondents were also asked to comment on statements regarding the effect of technology adoption on organizational growth. The responses were rated on a Likert scale and the results presented in Table 1 below. It was rated on a 5-point Likert scale ranging from; 1 = strongly disagree to 5 = strongly agree. The scores of strongly disagree and disagrees were taken to represent a statement not agreed upon, equivalent to mean score of 0 to 2.5. The score of neutral was taken to represent a statement agreed upon, equivalent to a mean score of 2.6 to 3.4. The

score of agree and strongly agrees were taken to represent a statement highly agreed upon equivalent to a mean score of 3.5 to 5.

Results indicated that majority of the respondents 57.4% agreed on the statement that mobile transactions play a significant role in profitability. Further results indicated that 54.4% of the respondents were in agreement that electronic data interchange plays a significant role in profitability. A 60.3% of the respondents agreed that queueing of customers plays a significant role in profitability.

83.8% of the respondents expressed agreement on the statement that mobile transactions play a significant role in improving market share. Results indicated that majority of the respondents 82.3% agreed on the statement that electronic data interchange plays a significant role in improving market share. Results indicated that majority of the respondents 82.4% agreed on the statement that

queueing of customers plays a significant role in improving market share.

Results also indicated that majority of the respondents 91.2% agreed on the statement that mobile transactions play a significant role in attaining a bigger asset base. Results indicated that majority of the respondents 70.6% agreed on the statement that electronic data interchange play a significant role in attaining a bigger asset base. Results indicated that majority of the respondents 83.8% agreed on the statement that queueing of customers plays a significant role in attaining a bigger asset base.

The average mean of all the statements was 3.97 indicating that majority of the respondents agreed on the statement that technology adoption affects organizational growth. However the variations in the responses were varied as shown by a standard deviation of 1.015. The findings agreed with Kinyanjui (2010) that adopting technology as a strategic management practice can be smart but if not done well can prove to be expensive and time consuming.

Table 1: Technology Adoption

Statements	Strongly	Disagree	Neutral	Agree	Strongly	Mean	Std.
	Disagree				Agree		Deviation
Mobile transactions play a	8.80%	5.90%	27.90%	26.50%	30.90%	3.65	1.231
significant role in profitability							
Electronic data interchange	1.50%	4.40%	39.70%	50.00%	4.40%	3.51	0.723
plays a significant role in							
profitability							
Queueing of customers plays a	2.90%	2.90%	33.80%	33.80%	26.50%	3.78	0.975
significant role in profitability							
Mobile transactions play a	5.90%	4.40%	5.90%	41.20%	42.60%	4.1	1.095
significant role in improving							
market share							
Electronic data interchange	5.90%	1.50%	10.30%	39.70%	42.60%	4.12	1.058
plays a significant role in							
improving market share							
Queueing of customers plays a	8.80%	2.90%	5.90%	41.20%	41.20%	4.03	1.184
significant role in improving							
market share							
Mobile transactions play a	4.40%	1.50%	2.90%	47.10%	44.10%	4.25	0.936

significant role in attaining a							
bigger asset base							
Electronic data interchange	0.00%	0.00%	29.40%	29.40%	41.20%	4.12	0.838
play a significant role in							
attaining a bigger asset base							
Queueing of customers plays a	5.90%	2.90%	7.40%	33.80%	50.00%	4.19	1.096
significant role in attaining a							
bigger asset base							
Average						3.97	1.015

Strategic Partnerships

The second objective of the study was to establish the effect of strategic partnerships on organizational growth. The respondents were asked to indicate to what extent the strategic partnerships had on organizational growth. Results indicated that majority of the respondents 77% agreed that it was very effective, 12% said that it was effective, 7% said it was ineffective, while somehow effective was at 4%.

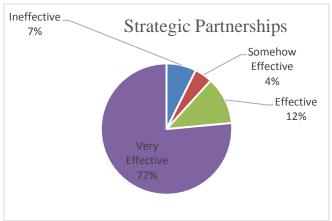


Figure 3: Strategic Partnerships

The respondents were also asked to comment on statements regarding effect of strategic partnerships on organizational growth. Results indicated that majority of the respondents 52.9% agreed on statement that number of customers acquired plays a significant role in profitability. Further results indicated that 61.8% of the respondents were in agreement that value and number of transactions plays a significant role in profitability. 69.1% of the

respondents agreed that preferential scheduling by partners plays a significant role in profitability.

83.8% of the respondents expressed agreement on the statement that number of customers acquired plays a significant role in improving market share. Results indicated that majority of the respondents 86.7% agreed on the statement that value and number of transactions plays a significant role in improving market share. Results indicated that majority of the respondents 47% agreed on the statement that preferential scheduling by partners plays a significant role in improving market share.

Results indicated that majority of the respondents 48.5% agreed on the statement that number of customers acquired plays a significant role in attaining a bigger asset base. Results indicated that majority of the respondents 51.4% agreed on the statement that value and number of transactions plays a significant role in attaining a bigger asset base. Results indicated that majority of the respondents 45.5% agreed on the statement that preferential scheduling by partners plays a significant role in attaining a bigger asset base.

The average mean of all the statements was 3.63 indicating that majority of the respondents agreed on strategic partnerships had an effect on organizational growth. However the variations in the responses were varied as shown by a standard deviation of 1.198. These findings agreed with Howard (2014) that organizations must look toward their strategic partnerships for improvements in growth. The

opportunities for cost savings and partnerships improvements can be enormous as the impact on

margins and bottom line was considerable.

Table 2: Strategic Partnerships

Statements	Strongly Disagree	Disagree	Neutral	Agree	Strongly Agree	Mean	Std. Deviation
No		4.400/	20.200/	27.000/		2.65	
Number of customers acquired	4.40%	4.40%	38.20%	27.90%	25.00%	3.65	1.048
plays a significant role in profitability							
Value and number of	5.90%	2.90%	29.40%	35.30%	26.50%	3.74	1.074
transactions plays a significant							
role in profitability							
Preferential scheduling by	4.40%	2.90%	23.50%	29.40%	39.70%	3.97	1.079
partners plays a significant role in profitability							
Number of customers acquired	7.40%	2.90%	5.90%	42.60%	41.20%	4.07	1.124
plays a significant role in							
improving market share							
Value and number of	2.90%	4.40%	5.90%	52.90%	33.80%	4.1	0.917
transactions plays a significant							
role in improving market share							
Preferential scheduling by	20.60%	14.70%	17.60%	19.10%	27.90%	3.19	1.509
partners plays a significant role in							
improving market share							
Number of customers acquired	20.60%	11.80%	19.10%	19.10%	29.40%	3.25	1.51
plays a significant role in							
attaining a bigger asset base							
Value and number of	5.90%	22.10%	20.60%	17.60%	33.80%	3.51	1.321
transactions plays a significant							
role in attaining a bigger asset							
base							
Preferential scheduling by	5.90%	26.50%	22.10%	27.90%	17.60%	3.25	1.202
partners plays a significant role in							
attaining a bigger asset base							
Average						3.63	1.198

Customer Experience Management

There was also need to determine the effect of customer experience management on organizational growth. The respondents were asked to comment on extent of customer experience management on organizational growth. Results indicated that majority of the respondents 72% agreed that it was very

effective, 18% said that it was effective, while ineffective was at 7% and somehow effective at 3%.



Figure 4: Customer Experience Management

66.1% of the respondents agreed that net promoter score plays a significant role in improving profitability. 66.4% of the respondents expressed agreement on the statement that market satisfaction index plays a significant role in improving profitability. Results indicated that majority of the respondents 54.4% agreed on the statement that peer experience ranking play a significant role in improving profitability.

66.3% of the respondents agreed that net promoter score plays a significant role in improving market share. 66.2% of the respondents expressed agreement on the statement that market satisfaction

index plays a significant role in improving market share. Results indicated that majority of the respondents 54.2% agreed on the statement that peer experience ranking play a significant role in improving market share.

Results indicated that majority of the respondents 48.6% agreed on the statement that net promoter score plays a significant role in attaining a bigger asset base. Results indicated that majority of the respondents 82.3% agreed on the statement that market satisfaction index plays a significant role in attaining a bigger asset base. Results indicated that majority of the respondents 86.8% agreed on the statement that peer experience ranking play a significant role in attaining a bigger asset base.

The average mean of all the statements was 3.77 indicating that majority of the respondents agreed on customer experience management having an effect on organizational growth. However the variations in the responses were varied as shown by a standard deviation of 1.134. These findings implied that through customer experience management, companies can improve competitive positioning, gain entry to new dynamic, technology driven markets, supplement critical skills and share the risk (Davila, 2009).

Table 3: Customer Experience Management

Statements	Strongly Disagree	Disagree	Neutral	Agree	Strongly Agree	Mean	Std. Deviation
Net promoter score plays a significant role in improving profitability	4.40%	4.40%	25.00%	32.40%	33.80%	3.87	1.078
Market satisfaction index plays a significant role in improving profitability	7.40%	1.50%	35.30%	33.80%	22.10%	3.62	1.079
Peer experience ranking play a significant role in improving profitability	2.90%	4.40%	36.80%	30.90%	25.00%	3.71	0.993
Net promoter score plays a significant role in improving market share	7.40%	2.90%	23.50%	27.90%	38.20%	3.87	1.183

Market satisfaction index plays a significant role in improving market share	10.30%	1.50%	22.10%	44.10%	22.10%	3.66	1.154
Peer experience ranking play a significant role in improving market share	5.90%	2.90%	36.80%	29.40%	25.00%	3.65	1.076
Net promoter score plays a significant role in attaining a bigger asset base	19.10%	13.20%	19.10%	16.20%	32.40%	3.29	1.517
Market satisfaction index plays a significant role in attaining a bigger asset base	5.90%	5.90%	5.90%	39.70%	42.60%	4.07	1.124
Peer experience ranking play a significant role in attaining a bigger asset base	4.40%	2.90%	5.90%	39.70%	47.10%	4.22	1.005
Average						3.77	1.134

Agency Banking

There was also need to evaluate the effect of agency banking on organizational growth. The respondents were also asked to comment on statements regarding agency banking on organizational growth. Results showed that 72% of respondents indicated it was very effective, effective were at 18%, ineffective was 7%, while somehow effective was at 3%.

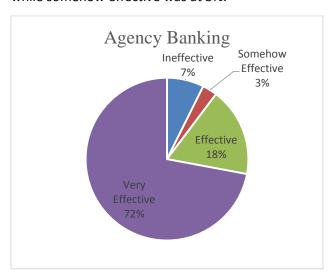


Figure 5: Agency Banking

Results indicated that majority of the respondents 86.7% agreed on the statement that number of

transactions by agents plays a significant role in profitability. Further results indicated that 86.8% of the respondents were in agreement that revenue from agencies plays a significant role in profitability. An 83.8% of the respondents agreed that network expansion by agents plays a significant role in profitability.

79.4% of the respondents expressed agreement on the statement that number of transactions by agents plays a significant role in improving market share. Results indicated that majority of the respondents 92.7% agreed on the statement that revenue from agencies plays a significant role in improving market share. Results indicated that majority of the respondents 91.2% agreed on the statement that network expansion by agents plays a significant role in improving market share.

92.6% of the respondents expressed agreement on the statement that number of transactions by agents played a significant role in attaining a bigger asset base. Results indicated that majority of the respondents 89.7% agreed on the statement that revenue from agencies played a significant role in attaining a bigger asset base. Results indicated that majority of the respondents 86.7% agreed on the

statement that network expansion by agents plays a significant role in attaining a bigger asset base.

The average mean of all the statements was 4.20 indicating that majority of the respondents agreed agency banking has an effect on organizational

growth. However the variations in the responses were varied as shown by a standard deviation of 0.969. The results imply that an banks benefits greatly when agency banking is embraced to expand market share and increasing profits (Croom & Jones, 2010).

Table 4: Agency Banking

Statements	Strongly Disagree	Disagree	Neutral	Agree	Strongly Agree	Mean	Std. Deviation
Number of transactions by agents plays a significant role in profitability	4.40%	4.40%	4.40%	44.10%	42.60%	4.16	1.016
Revenue from agencies plays a significant role in profitability	4.40%	4.40%	4.40%	36.80%	50.00%	4.24	1.038
Network expansion by agents plays a significant role in profitability	4.40%	1.50%	10.30%	41.20%	42.60%	4.16	0.987
Number of transactions by agents plays a significant role in improving market share	8.80%	4.40%	7.40%	38.20%	41.20%	3.99	1.215
Revenue from agencies plays a significant role in improving market share	2.90%	1.50%	2.90%	41.20%	51.50%	4.37	0.862
Network expansion by agents plays a significant role in improving market share	4.40%	1.50%	2.90%	44.10%	47.10%	4.28	0.944
Number of transactions by agents plays a significant role in attaining a bigger asset base	1.50%	0.00%	5.90%	52.90%	39.70%	4.29	0.714
Revenue from agencies plays a significant role in attaining a bigger asset base	4.40%	2.90%	2.90%	51.50%	38.20%	4.16	0.956
Network expansion by agents plays a significant role in attaining a bigger asset base.	4.40%	2.90%	5.90%	44.10%	42.60%	4.18	0.992
Average						4.20	0.969

Correlation Analysis

Table 5: Summary of Pearson's Correlations

		Technology Adoption	Strategic Partnerships	Customer Experience Management	Agency Banking	Organizati onal Growth
Technology Adoption	Pearson Correlation	1				
	Sig. (2-tailed)					
Strategic Partnerships	Pearson Correlation	.863**	1			
	Sig. (2-tailed)	0				
Customer Experience Management	Pearson Correlation	.904**	.959**	1		
	Sig. (2-tailed)	0	0			
Agency Banking	Pearson Correlation	.890**	.889**	.905**	1	
	Sig. (2-tailed)	0	0	0		
Organizational Growth	Pearson Correlation	.744**	.663**	.721**	.812**	1
	Sig. (2-tailed)	0.000	0.000	0.000	0.000	

^{**} Correlation is Significant at the 0.05 Level (2-Tailed).

Regression Analysis

Table 6: Model Summary

Model	R	R Square	Adjusted R Square	Std. Error of the Estimate
1	.832ª	.693	.673	.1194

- a) Predictors: (Constant), Technology Adoption, Strategic Partnerships, Customer Experience Management, Agency Banking
- b) Dependent Variable: Organizational Growth

Table 7: ANOVA

Model		Sum of Squares	df	Mean Square	F	Sig.
1	Regression	2.03	4	0.508	35.546	.000 ^b
	Residual	0.9	63	0.014		
	Total	2.93	67			

- a) Predictors: (Constant), Technology Adoption, Strategic Partnerships, Customer Experience Management, Agency Banking
- b) Dependent Variable: Organizational Growth

Table 8: Coefficients of Determination

Model		Unstandar Coefficient		Standardized Coefficients	t	Sig.
		В	Std. Error	Beta		
1	(Constant)	1.197	1.119		1.07	0.028
	Technology Adoption	0.913	0.186	0.895	1.013	0.000
	Strategic Partnerships	0.628	0.268	0.591	0.34	0.002
	Customer Experience	0.255	0.329	0.138	0.774	0.004
	Management					
	Agency Banking	0.245	0.206	0.353	0.193	0.003

- a) Predictors: (Constant), Technology Adoption, Strategic Partnerships, Customer Experience Management, Agency Banking
- b) Dependent Variable: Organizational Growth

The research used a multiple regression model

Y=
$$\beta_0$$
+ $\beta_1 X_1$ + $\beta_2 X_2$ + $\beta_3 X_3$ + $\beta_4 X_4$ + ϵ
Where

Y = Organizational Growth

β0 = Constant

X1 = Technology Adoption X2 = Strategic Partnerships

X3 = Customer Experience Management

x4 = Agency Banking ε = Error Term

The regression equation is;

$Y = 1.197 + 0.913X_1 + 0.628X_2 + 0.255X_3 + 0.245X_4$

The regression equation above has established that taking all factors into account (technology adoption, strategic partnerships, Customer Experience Management, agency banking) constant at zero, organizational growth will be an index of 1.197. The findings presented also showed that taking all other independent variables at zero, a unit increase in Customer Experience Management would lead to a 0.255 increase in organizational growth. The P-value was 0.004 which is less 0.05 and thus the relationship was significant.

The study also found that a unit increase in strategic partnerships would lead to a 0.628 increase in organizational growth. The P-value was 0.002 and thus the relationship was significant. In addition, the study found that a unit increase in agency banking

would lead to a 0.245 increase in organizational growth. The P-value was 0.003 and thus the relationship was significant.

Lastly, the study found that a unit increase in technology adoption would led to a 0.913 increase in organizational growth. The P-value was 0.000 and hence the relationship was significant since the p-value was lower than 0.05. The findings of the study showed that, technology adoption contributed most to organizational growth.

CONCLUSION

Based on the study findings, the study concluded that organizational growth can be improved by technology adoption, strategic partnerships, Customer Experience Management, agency banking. First, in regard to technology adoption, the regression coefficients of the study showed that it has a significant effect on organizational growth. This implies that increasing levels of technology adoption by a unit would increase the levels of organizational growth. This shows that technology adoption has a positive effect on organizational growth.

Second in regard to strategic partnerships, the regression coefficients of the study showed that it has a significant effect on organizational growth. This implies that increasing levels of strategic partnerships by a unit would increase the levels of organizational

growth. This shows that strategic partnerships have a positive effect on organizational growth.

With regard to Customer Experience Management, the regression coefficients of the study showed that it has a significant effect on organizational growth. This implied that increasing levels of Customer Experience Management by a unit would increase the levels of organizational growth. This shows that Customer Experience Management has a positive effect on organizational growth. Lastly, in regard to the fourth objective, the regression coefficients of the study showed that it has a significant effect on organizational growth. This implies that increasing levels of agency banking by a unit would increase the levels of organizational growth. This shows that agency banking has a positive effect on organizational growth.

Drawing on this research, lack of technology adoption, strategic partnerships, Customer Experience Management and agency banking in banks is leading to slow organizational growth. Though the banks were striving hard to grow there are still issues of poor profitability, small asset bases and small market share. It was articulated that the current phenomenon of slow growth among banks can be reversed if they ensure technology adoption, strategic partnerships, Customer Management and agency banking are embraced in the strategic management function. Thus, it is evident that all the independent variables identified in this study were all important strategic management practices that affected organizational growth.

RECOMMENDATIONS

To ensure that banks have better organizational growth they should focus more on using their

technology so as to ascertain their desired growth path and ensure that there is consistency of strategies that ensure continuous growth. With regard to the second objective, it would be constructive for banks to invest more in alliances to reduce the cost of operations through unnecessary reworks and ensure professionals get it right the first time. This should be done consistently with the partnerships, training and capacity building. In relation to Customer Experience Management, the organizations should form strategic Customer Experience Managements with their customers so as to have a more improved customer-bank relationship characterized by mutual satisfaction. If banks embrace Customer Experience Management strategies among its relations then there will be cost reduction and market share will improve. Concerning agency banking, there is need for banks to always set aside a substantial part of their resources for activities that spend a huge amount of total resources, and this entails the setting up of the infrastructure. This is because decisions made here have major effects on agency sustainability measures.

Areas for Further Research

The current study obtained an R² of 69.3% and should therefore be expanded further in future in order to include other strategic management practices that may as well have a positive significance to organizational growth. Existing literature indicated that as a future avenue of research, there is need to undertake similar research in other institutions in Kenya and other countries in order to establish whether the explored strategic management practices herein can be generalized to affect organizational growth in other institutions.

REFERENCES

Abdifatah, H. M. (2012). Strategic management practices and their impact on performance among humanitarian organizations in Kenya. An MBA Research Project Submitted to the University of Nairobi.

Aberdeen Group (2014). *Strategic inventory strategies benchmark report:* how inventory misconceptions and inertia are damaging companies. service levels and financial results, Aberdeen Group.

- Akintonye, N. (2014). The effect of inventory management on performance of German service firms, *Journal of Operations Management*, 2(1), 1-5.
- Amayi, F. K. (2011). Factors Affecting Strategic management in the Private Service: a Case Study of the State Law Office. Eldoret: Moi University.
- Andrew, M. (2012). Strategic management Reforms in Kenya. Journal of Economics, 22(1), 23-50.
- Arrowsmith, S., & Quinot, G. (2013). *Strategic management regulation in Africa*. Cambridge, UK: Cambridge University Press.
- Asaari, H., & Razak, R. (2010). *Strategic decision making practices and Organization performance:* A conceptual perspective of Malaysian organizations. Malaysia.
- Basheka, B. C. & Bisangabasaija, E. (2010). Determinants of unethical strategic management in local government systems of Uganda: a case study. *Int. J. Strategic management Management*, 3(1), 91–104.
- Bassi, L. & McMurrer, D. (2011). *Human Capital and Organizational Performance*: Next Generation Metrics as a Catalyst for Change, USA, Whitepaper, McBassi & Company Inc.
- Brigham, E. & Gapenski, L. (2013). Intermediate Financial Management, Pearson, New York.
- Centre for Health Solutions Kenya (2014). *Health Systems Strengthening in a Devolved System of Government.*CHS forum on health system strengthening in the Devolved system of government.
- Croom, S. & Jones, A. (2010). *E-strategic management:* Key Issues in inventory control implementation and operation in the Private Sector.
- Davila, A. (2009). The adoption and the use of inventory control technology model, *European Management Journal*, 21 (1), 11-23.
- Deloitte (2012). Strategic Review of the NHIF fund in Kenya. Nairobi: International finance Corporation-World Bank Group Press. Retrieved February 2017.
- Dess, G. S. (2011). *Consensus in Strategy Formulation and Organizational Performance Dynamics*. (8th Ed.) New York: Prentice Hall.
- Dorothy, K. (2012). Strategic management Management Strategies. Journal of Purchasing, 16(1), 20-52.
- Dryden, P. & Brownell, J. (2012). *Strengthening the purchase vendor management inventory*, Cornell University, Dublin.
- Edward, B. (2009). Private Sector Strategic management Methods. *Journal of Strategic management*, 11(1), 65-78.
- Fawcett, S. (2009). Benefits, barriers and bridges to effective strategic management, Strategic Management: *An International Journal*, 13(1), 35-48.
- Gakuru, N. (2012). Application of inventory models in drug strategic management the case for the Nairobi city council health services, Unpublished MBA Project, University of Nairobi, Nairobi.
- George, D., & Mallery, P. (2013). SPSS for Windows step by step: A simple guide Longman Publishers, Nairobi, Kenya Debt structure [Electronic Version], 20, 1389.
- Githendu, D. (2010). *Inventory management by simulation analysis*: a case study of Davis & Shirtliff Company limited, Unpublished MBA Project, University of Nairobi, Nairobi.
- Githui, D. (2012). Responsible purchasing and strategic management in Kenya. *European Journal of Business and Management* 13(1), 35-48.
- Hall, J. (2009). Environmental Strategic Dynamics. *Journal of Production and Operation Management*. 44 (9), 143-147.
- Herbert, R. (2015). Strategic management strategies development, 2nd edition. New York: Pitman.

- Hooper, A. & Potter, J. (2010). Intelligent Leadership: Creating Passion for Change. Randon House Business.
- Howard, T. (2014). Strategic management research, 2nd edition. London: Oxford University Press.
- Jay, G.W. & Alec, F.L. (2010). Strategy Implementation. Westport, CT: Praeger.
- Jha, R. (2010). *Customer focused collaborative demand planning in Hi-Tech Industry*, Massachusetts Institute of Technology, USA.
- John, G & Johnson, P. (2012). Research methods for Managers, 4th Edition. Sage Privateations: London.
- Kasomo, D. (2011). Research Methods in Humanities and Education, Eldoret; Zapf Chancery.
- Kinyanjui, P. (2010). Strategic management Challenges in Kenya. Journal of Strategic management, 13(1), 65-85.
- KIPPRA. (2010). The Demographic Governance Support Programme (DGSP). Nairobi: KIPPRA.
- Kombo, D. & Tromp, D. (2013). *Proposal and Thesis Writing, an introduction*. Nairobi: Pauline Privateations Africa.
- Kothari, C.R. (2014). *Research Methodology; Methods & Techniques (2nd ed.).* New Delhi; New Age International Press Limited.
- Krajewski, L. & Ritzman, L. (2009). Operations management strategy and analysis, Addison Wesley, Reading, MA.
- Lai, K. & Cheng, T. (2010). Just-in-Time logistics, Gower Publishing Limited, England
- Lambert, D. (2011). *Strategic management: processes, partnerships, performance* (3rd Ed.), the Hartley Press Inc., USA.
- Leeders, S. (2012). Purchasing and Supplies Management. (3rd ed.). Mason, NJ: Pearson Publishers.
- Liu, B. (2011). Relationship between strategic orientation and organizational performance in Born Global: A critical review. *International Journal of Business Management*. 6 (3), 10-19.
- Lysons, K. (2013). Purchasing and strategic management 7th Edition. New York: McGraw-Hall.
- Maghanga, F. (2011). Logistics outsourcing practices among tea processing firms in Kericho County, Kenya, Unpublished MBA Project, department of management science, University of Nairobi, Nairobi.
- Maina, E. T. (2011). Factors Influencing the Implementation of the Strategic management and Disposal Act, 2005 in Kenya: a Case on the Ministry of Education. Nairobi: JKUAT.
- McCrudden, C. (2013). *Using strategic management to Achieve Social Outcomes*, Natural Resources Forum, 28(4), 103-187.
- Mehra, S. & Inman, R. (2010). JIT implementation within a service industry: A Case Study, *International Journal of Service Industry Management*, 1(3), 53-61.
- Mugenda, O. & Mugenda, A. (2014). *Research methods quantitative and qualitative approaches.* Nairobi: Acts Press.
- Mungu, S. (2013). Strategic management practices and stock levels of essential drugs in private health facilities in Bungoma East Sub County, Unpublished Research Project, University of Nairobi, Nairobi.
- Neuman, W.L. (2010). Social Research Methods: Qualitative and Quantitative Approaches (Fourth Edition ed.). Boston.
- Ngechu, M. (2009). Understanding the Research Process and Methods. *An Introduction to Research Methods*. Acts press, Nairobi.
- Odhiambo, W. & Kamau, P. (2013). *Strategic management Lessons from Kenya, Tanzania and Uganda*. Research programme on the Integration of Developing Countries into the World Trading System.
- Odundo, E.O. (2012). *Environmental context, implementation of strategic plans and performance of State Corporations in Kenya*. Digital Repository, University of Nairobi.

- Onyango, A. (2011). Strategic Management Practices and Performance in Cement Industry in Kenya, Unpublished MBA Project, University of Nairobi School of Business, Nairobi.
- Oso, Y. & Onen, D. (2010). A general Guide to Writing Research Proposal and Report. Kisumu: Options Printers and Publishers.
- Owegi, F., & Aligula, E. (2012). Private sector strategic management in Kenya: The need for a coherent policy framework. *International Journal of Logistics and Strategic Management*.
- Palevich, R. (2012). *The lean sustainable strategic : how to create a green infrastructure with lean technologies,* Pearson Education, Inc., London.
- Qiu, J. H. (2013). The Executive Leadership and Performance Management: Japan.
- Raduan, C.R., Jegak, U., & Haslinda, A. (2009). Management, Strategic Management Theories and the Linkage with Organizational Competitive Advantage from the Resource-Based View. *European Journal of Social Sciences*, 11 (3), 402-418.
- Roodhooft, F. & Abbeele, A. D. (2012). Strategic management of consulting services Evidence and comparison with private companies. *International Journal of Private Sector Management*, 19(5), 490-512.
- Rotich, L. M. (2011). Influence of Planning on Strategic management Performance in the Kenya, *International Journal of Human Resource and Research Privateation*, 12 (4), 289-292.
- Saleemi, N. A. (2010). Purchasing and supplies Management Simplified. Nairobi: Saleemi Privateations Limited.
- Samuelson, O. (2013). The IT-Barometer-A Decade.s Development of its Use in The Swedish Construction Sector. *Journal of Information Technology in Construction*, 13 (5), 1-19.
- Schonberger, R. (2011). Supplier partnering contributes and strategic performance: a deeper look. Hoboken, New Jersey, USA: Published by John Wiley & Sons Inc.
- Shapiro, J. (2009). Modeling the strategic (2nd ed.). Cengage, USA: Cengage Learning.
- Stewart, G. (2015). Strategic performance benchmarking study reveals keys to strategic excellence, Logistics Information Management, 8 (2), 38-44.
- USAID (2012). Selecting and implementing vendor managed inventory systems for private health strategic : Deliver Project, USAID.
- Wangari, B. (2012). *Influence of competitive strategies on the performance of hair salons in Nairobi*. Unpublished MBA Project report, University of Nairobi.
- Water, D. (2013). *Global logistics and distribution planning: strategies for management* (4th edition), Kogan Page Limited, London.
- Watson, N. & Zhang, Y. (2012). Decentralized serial strategic s subject to order delays and information distortion. *International Journal on Manufacturing and Service Operations Management* 12(7), 152-168.
- Watson, N. (2010). Strategic strategic planning & the role of forecasting, Research Associate, CTL, MIT.
- Weele, A. J. (2009). *Purchasing and Strategic Management*: Analysis, Strategy, Planning and Practice. NY: Cengage Learning EMEA.
- Wisner, T. & Leong, G. (2011). Principles of strategic management: A Balanced Approach (3rd Edition), USA.
- World Bank (2013). .Reducing Strategic Barriers Could Increase Global GDP Up To 6 Times More Than Removing All Import Tariffs Report., Switzerland.
- Zer, O. & Wei, W. (2012). Strategic commitment for optimal capacity decision under asymmetric forecast information, Management Science, 52 (8), 1239-1258.